

FIRE DETECTION AND ALARM SYSTEMS

vell designed SECURITY

DISTRIBUTED FIRE ALARM PANEL

FIRE ALARM SYSTEM POLON 6000



Overview

The addressable, interactive POLON 6000 fire alarm system is a set of latest technology equipment, designed for very fast detection and signaling of fire, precise indication of fire origin, control of fire protection safety devices, and information of appropriate intervention services or building guards about fire. It enables protection of mid-size, large and very large facilities, especially so called "intelligent" buildings with huge amount of fire protection safety devices. POLON 6000 can be easily integrated with many existing building management systems. Due to its specific features it enables to arrange perfect set of necessary devices, well-fitted to building conditions.

The POLON 6000 system is based on newly designed control panels with distributed architecture and new set of line elements (6000 series), supplemented with line elements of series 4000 with changed software version.

All devices of the POLON 6000 system meet requirements of the latest edition of EN 54 European Standards.

The POLON 6000 control panel with a distributed architecture

The POLON 6000 control panel was designed based on the idea of a module device with a distributed architecture. It consists of many unified modules of various types, installed inside standardized cabinets. Cabinets can be arranged as separate units or combined in sets (so called nodes) and can be located in different places of protected building, even if those locations are distant. All modules within one node and nodes between themselves are connected with a common, doubled (redundancy) digital communication bus.

Each control panel can be flexibly assembled with modules and nodes well-fitted to individual building requirements. Such solution enables the arrangement of the control panel equipment, installed in required locations. This provides maximum optimization of the system, reduction of cost of installation while the system is still extremely reliable and functional. This is possible due to implementation of doubled main processor controllers, communication buses and cable connections between nodes.

The POLON 6000 control panel consists of the PSO-60 panels with 10" touch screen, functional modules: detection lines MLD-61 and MLD-62, input-output modules MKS-60, relay outputs MPK-60, signalling outputs module MWS-60, high current relay outputs MPW-61, supervision inputs MWK-60, conventional lines module MLK-60, supply modules MZP-60 and transmission modules MTI-61, MTI-62, MTI-63 v2.

PSO panels and modules are installed inside the cabinets with standard dimensions, which can be mechanically connected. A set of such mechanically connected cabinets create a control panel node. The control panel has to have at least one node in which main control panel PSO-60 (having number 1) is installed. This is the "main node" of the control panel. There is always only one "Main node" in the system. The rest of elements (modules) of the control panel is configured in form of external nodes which are connected to the "main node". The communication between nodes is provided by means of doubled cable connection (RS-485) or doubled fiber optic cables. Each node shall be equipped – depending on the size of node and expected current consumption – with one or more supply modules. Each node can contain line modules with connected detection lines, input-output modules for direct control or supervision of fire safety devices. In each external node the PSO-60 panel can be implemented, acting as the parallel operation panel.

SAMPLE NODE CONFIGURATION POLON 6000



FIRE CONTROL PANEL POLON 6000



Operator panel PSO-60

- 10" touch screen (800 x 600 pixels)
- double controller for redundancy purpose
- 2 channels for communication with functional modules
- up to 99 controllers in one distributed fire alarm panel



► Detection line modules MLD-61 and MLD-62

- 2 loops with max 250 devices
- including detection line voltage converter (MLD-61)
- without detection line voltage converter (MLD-61)
- A/B loop class



► I/O module MKS-60

- 2 potential-free relay outputs (1A, 30V)
- 2 potential outputs (0,5A, 30V)
- 2 monitoring inputs
- · 2- or 3-state monitoring
- programmable fail-safe function



► Outputs module MPK-60

- 4 potential-free relay outputs (1A, 30V)
- relay output line continuity monitoring
- programmable fail-safe function



► Outputs module MWS-60

- 4 potential outputs (0,5A, 30V)
- full line monitoring
- programmable fail-safe function



Inputs module MWK-60

- 8 monitoring inputs
- 2- or 3-state monitoring



Outputs module MPW-61

- 2 high voltage potential-free relay outputs (5A, 230V)
- 2 high voltage monitoring inputs
- 2- or 3-state monitoring
- programmable fail-safe function

FIRE CONTROL PANEL POLON 6000



Conventional lines module MLK-60

- 8 conventional lines
- 32 conventional detectors per line or
- 10 MCPs per line



Cabinets OM-61 | OM-62 | OS-61

elements of the control panel can be installed in several types of cabinets:

- OM-61 dedicated for installation of functional modules,
 power suppliers and batteries,
- OM-62 dedicated for installa-
- tion of the operator panel
- PSO-60, printer and other
- modules or batteries,
- OS-61 dedicated for installation of the operator panel PSO-60 only

► Battery containers OA-61 | OA-62



- OA-61 dedicated for batteries up to 134Ah
- OA-62 dedicated for batteries up to 90Ah
- cables included



► Nodes interfaces MTI

- MTI-61 max distance 3 m, provides power supply
- MTI-62 max distance 1200 m, galvanic separation, doesn't provide power supply
- MTI-63v2 fibre optic communication with single -mode or multi-mode cable

Assembly frame SM-60



- max 4 function modules
- provides power supply and communication
- requires mounting brackets



► Brackets WP-61/WL-62 and WP-63/WL-64

 mounting brackets for assembly frames installation

Connection cables



- LK-61-035 (35 cm)
- LK-61-050 (50 cm)
- LK-61-070 (70 cm)
- LK-61-090 (90 cm)
- LK-61-320 connection wire for WPO-60 (320 cm)
- LK-62-035-050 wire splitter for SM-60, MTI-xx or MZ-60-xxx (35/50 cm)

► Printer MD-60



- fast thermal printer
- mounted inside main cabinet

Power supply units MZ-60-150, MZ-60-300



- provides power for all functional modules
- fault and alarm relay
- self-monitoring function

ADDRESSABLE DETECTORS AND MODULES POLON 6000 & POLON 4000

► Smoke detector DUO-6046



- double sensor (IR,UV)
- · soft addressing
- programmable parameters
- · low current consumption
- automatic drift compensation
- built-in short circuit isolator
- EN 54-7, EN 54-17

➤ Smoke and heat detector DUT-6046



- double smoke sensor (IR,UV)
- double heat sensor
- · soft addressing
- programmable parameters
- low current consumption
- automatic drift compensation
- · built-in short circuit isolator
- EN 54-5, EN 54-7, EN 54-17

Smoke heat detector and CO DTC-6046



- double smoke sensor (IR,UV)
- double heat sensor
- CO sensor
- · soft addressing
- programmable parameters
- low current consumption
- · automatic drift compensation
- built-in short circuit isolator

► Heat detector TUN-6046



- heat sensor
- soft addressing
- Programmable temperature class
- low current consumption
- built-in short circuit isolator
- EN 54-5, EN 54-17

▶ Beam smoke detector DOP-6001



- IR smoke detection
- soft addressing
- automatic drift compensation
- auto-alignment function
- · built-in laser pointer
- · programmable sensitivity
- · low current consumption
- built-in short circuit isolator
- EN 54-12, EN 54-17

Manual call point ROP-4001M(H)



- indoor and outdoor application
- flush mounting
- wall mounting with assembling frame
- · soft addressing
- low current consumption
- built-in short circuit isolator
- EN 54-11 (type B)

Conventional line interface ADC-4001M



- soft addressing
- 6 modes of operation
- built-in short circuit isolator
- EN 54-18



Addressable siren SAW-6000

- SAW-6001 sound
- SAW-6006 voice & sound
- soft addressing
- 16 sound patterns
 programmable
- 2 power options
- built-in short circuit isolator
- EN 54-3, EN 54-17

ADDRESSABLE DETECTORS AND MODULES POLON 6000 & POLON 4000

Addressable siren SAL-4001



- indoor application
- · soft addressing
- 3 sound patterns
- 3 power options
- built-in short circuit isolator
- EN 54-3



Wireless devices adapter ACR-4001

- wireless communication with line elements
- loop powered
- communication with max 16 devices
- soft addressing
- built-in short circuit isolator
- EN 54-18, EN 54-25

Wireless smoke detector **DUR-4047**



- UV wireless smoke detector
- battery powered (2 x CR123)
- 3 years of operation
- soft addressing
- automatic drift compensation
- built-in short circuit isolator
- EN 54-5, EN 54-25



Wireless manual call point ROP-4007(H)

- UV wireless smoke detector
- battery powered (2 x ER14505V)
- 3 years of operation
- indoor and outdoor application
- · flush mounting
- wall mounting with assembling frame
- · soft addressing
- EN 54-11 (type B), EN 54-25

► I/O devices EKS-6000*



- EKS-6044 4 outputs
 - (2 A/230 V/62,5 VA)
 - 4 inputs (LV)
- EKS-6022 2 outputs
 - (2 A/230 V/62,5 VA)
 - 2 inputs (LV)
- EKS-6004 4 outputs
 - (2 A/230 V/62,5 VA)
- EKS-6040 4 inputs (LV)
- EKS-6202 2 outputs
 - (2 A/230 V/62,5 VA)
 - 2 inputs (HV)
- EKS-6400 4 inputs (HV)
- EKS-6222P 2 outputs
 - (12 A/230 V/2,76 kVA)
 - 2 inputs (LV)
 - 2 inputs (HV)
- · soft addressing
- extensive programming capabilities
- IP 66
- built-in short circuit isolator
- EN 54-18, EN 54-17



Universal control panel **UCS 6000**

- · smoke extraction controller
- · soft addressing
- built-in short circuit isolator (with MKA-60)



► Detector base G-40



- for all addressable and conventional detectors
- increased tightness
- · screwless connection
- · shield connector included
- optional assembly ring P-40
- optional base attachment PG-40

INNOVATION FUNCTION

ACOM 6.0

UNIVERSAL CONTROL PANEL UCS 6000



Overview

The UCS 6000 universal control panel is designed for activation of fire protection devices, used for mechanical or gravitation smoke ventilation (fire dampers, smoke exhaust dampers etc.) and enables the following:

- detection of fire (smoke, heat, flame);
- automatic or manual actuation of fire protection devices installed in smoke exhaust systems;
- acoustic and optical notification about the state of devices (alarm, fault condition);
- automatic monitoring of activation of fire protection devices (se rvomotors, electromagnets, ventilators etc.) of smoke exhaust systems;
- automatic monitoring of its own modules/circuits;
- transmission of main information to other FAP (e.g. POLON 6000, POLON 4000 system, IGNIS 1000/2000 system or other not manu factured by POLON-ALFA) about alarm condition, faults, present state of fire protection devices.

The UCS 6000 control panel can operate as an independent, multizone universal smoke exhaust controller or as an addressable device, which is installed in the addressable loop of the POLON 6000 or POLON 4000 system control panels.

Functions

The primary purpose of the UCS 6000 control panel, except fire detection, is to control and power fire protection devices such as various types of fire/smoke dampers, fire protection windows (equipped with electric servomotors), and fire zones separators (electromagnets), etc.

USC 6000 control panel has got the innovative **ACOM 6.0** function implement. It's allows for digital integration between the panel and POLON 4000 or POLON 6000 fire alarm control panels.

Due to a variety of power supply options and control methods of servomotors and electric fire prevention devices, the possibility to control of two-directional servomotors with double- or triple- wires has been implemented. For fire detection there is a dedicated conventional detection line. Activation of fire protection devices controlled by the smoke exhaust control panel is possible thanks to the following:

- detection of fire by conventional detection line (detectors),
- activation of PO-6x manual call point (ventilation button),
- receiving signal from external fire alarm control panel, e.g. from IGNIS 1000/2000,
- receiving commands from the POLON 6000 or POLON 4000 system control panel.

In case of receiving an alarm signal, smoke exhaust procedure is commenced. It is conducted in accordance with the fire scenario applied to the facility. During the fire alarm condition all daily ventilation buttons and signals from rain and/or wind sensor are disabled. In quiescent mode it is possible to activate daily ventilation function using dedicated buttons. UCS 6000 control panel modules are equipped with universal inputs and outputs. Dedicated computer application is used for programming the UCS 6000 control panels. The control panel is connected to a computer using USB interface.

Design

The UCS 6000 control panel is modular based panel. Depends on the configuration – number of output modules and total current load, one out of three different size cabinets can be use:

from 4 A to 16 A | from 4 A to 32 A | from 32 A to 64 A.

Apart from a number of output modules, the panel is equipped with the main controller, power supply unit, power supervising module.

SMOKE VENTILATION SYSTEM CONTROLLER UCS 6000



► Main controller MGS-60

- · main controller for managing the panel
- rain&wind sensor power supply output and signal input
- supervised alarm and fault relays
- MGL-60

Control module MGL-60



- supervised output to power fire protection devices (4 or 8 A/30 V DC)
- conventional detection line
- conventional line for manual activation buttons
- · limit switches input
- daily ventilation buttons input



Power supply supervising module MZU-60

- battery charging and buffering
- fault relay
- supervised potential output for auxiliary devices

► I/O module MPW-60



- 2 HV programmable relays (5 A/230 V)
- 2 LV monitoring inputs



► Manual activation buttons PO-60

- manual activation of fire protection devices
- flush mounting
- wall mounting with assembling frame
- activation LED (PO-61)
- activation LED and reset button (PO-62)
- activation, fault and quiescent LED and reset button (PO-63)
- optional daily ventilation buttons PP-61 and PP-62



► I/O module MPD-60

- 2 LV programmable relays (1 A/30 V DC)
- 2 LV monitoring inputs



► Addressable interface MKA-60

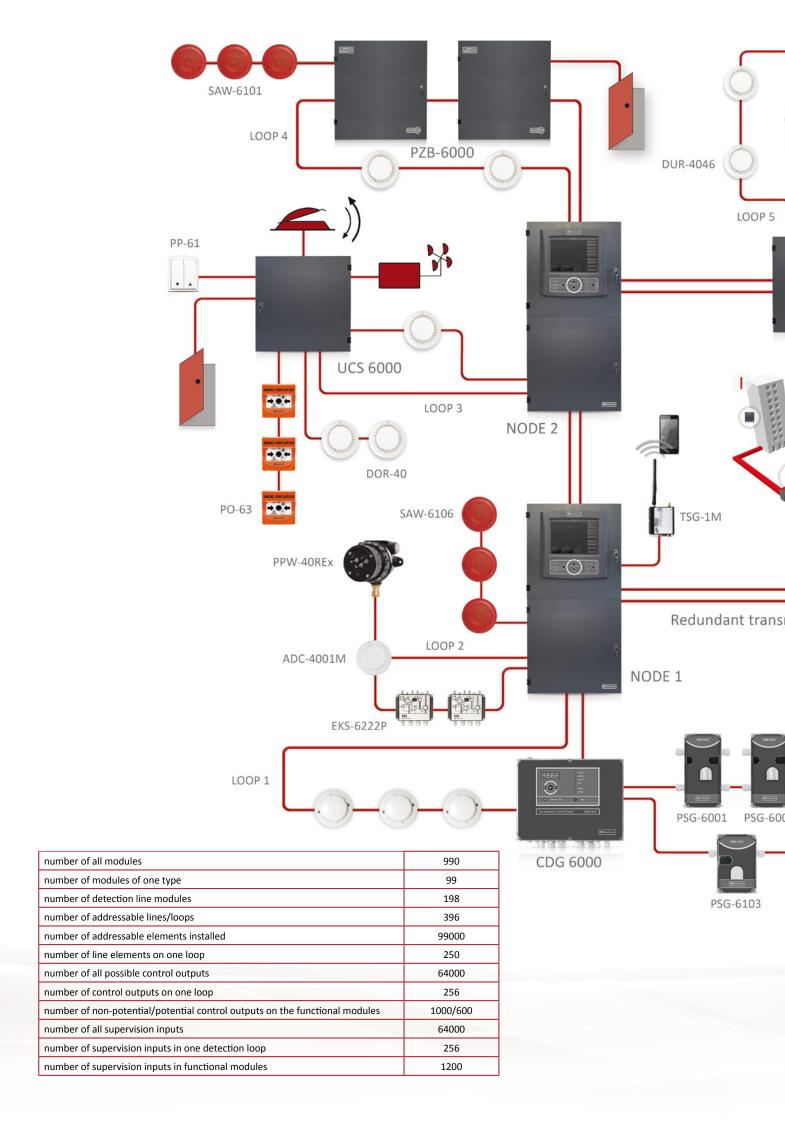
 digital communication with POLON 4000 or POLON 6000 fire alarm panel

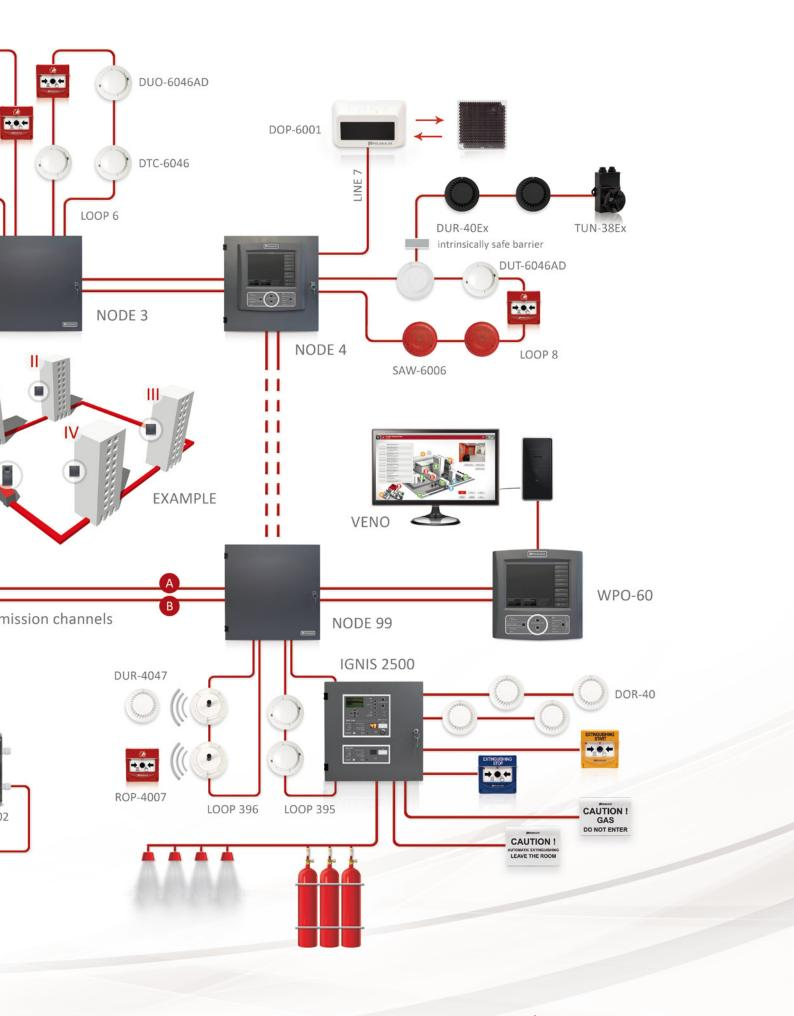


The American State of the American State of

Power supply unit

- powers section of modules
- 150 W
- 240 W
- 500 W





DISTRIBUTED FIRE DETECTION AND ALARM SYSTEM

INTERACTIVE

INDISPENSABLE
FOR MIDDLE-SIZE AND BIG FACILITIES

FIRE ALARM SYSTEM POLON 4000

Overview

Interactive, addressable fire alarm system POLON 4000 is the set of devices, designed for detection and signalling of fire, informing the suitable intervention services and for control of fire-fighting protecting devices. It enables for fire protection of middle-size, big and very big buildings. It is perfectly suitable for application in safety and security systems of intelligent buildings, because it is able to deliver a lot of digital information to integration and supervision systems, as well as to fire monitoring systems. POLON 4000 system bases on the principle of intelligent co-operation between all elements creating the system. Applied original protocol of signals transmission in detector loops and suitable control panels and line elements software, allow for interactive co-operation of line elements with the control panel and line elements between them.

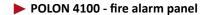
Information exchange feature between fire detectors, which gives very early information about events in the protected area, ensures automatic analysis of situation detected by the system. This process allows to distinguish the fire condition from false alarms. Fire alarm control panels POLON 4900 and POLON 4500 can work in a hierarchical network with ring structure. The max number of control panels working in network can be 31. This enables flexible design of protection system in very big or dispersed buildings. There is possibility of full information interchange between individual elements in the ring structure. One control panel can be chosen as superior (master) in relation to all remaining, subordinated (slave) and co-ordinate operation of the system.

High operation reliability of POLON 4000 system is guaranteed by doubled processors circuits of the control panels (redundancy). All line elements in POLON 4000 system have built-in short-circuit isolators. Setting of line elements addresses can be also made with program, without using micro switches. All information about element are placed in its non-volatile memory and are read-out by the control panel after installing element in a detector line. Due to application of radio detectors, POLON 4000 system can be installed in places, where using of detector lines made with wires is not possible. Elements of POLON 4000 system fulfil requirements of the latest editions of series EN 54 European Standards.

Design and functions

The POLON 4000 control panels can have equipment with 8 addressable loops, with possibility to address max 127 line elements in each loop. With this control panel can work over 1000 addressable elements. Network operation of 31 control panels increases this number to over 31 000 elements. Addressable detectors working with any control panel can be assigned to detection zone and named with user communicate that can consisting with two lines of text with 32 characters in each. Moreover, there is possibility to program own communicates for, so called, technical alarms and unmaskable faults, that refers to supervising functions of different kind of sub-systems or safety devices that the control panel can provide. Large graphic displayer facilitates communication of the user with the control panel. One of 17 alarming variants for each detection zone can be selected with software. Different alarming variants, responding to different detection algorithms, allow for optimal utilisation of possibilities offering by the system for fire detection taking into account environmental conditions existing in individual facilities. Due to advanced software, the control panel enables to create fire detection installation with flexible physical and logical structure. The POLON 4000 control panels can control of the signalling and fire protective devices using potential free relays outputs, 24 V outputs and monitoring inputs. Apart from this, unlimited control possibilities give input/output module EKS-4001 and EWS-4001 control module with 8 outputs, which are installed in detection loop. Serial interfaces RS-232 and RS-422 make possible connection to the control panel of computer keyboard, bar code scanner identifying line elements, digital monitoring system, integration and installation supervising system. Memory records and stores 2000 of last events, which appeared during system operation. Register of these events can be printed out on a paper, in the order of date and time, by the built in thermal printer, or shown on the control panel display as well as downloaded to the computer. The POLON 4500 control panel is an extended version of the POLON 4900 control panel. The POLON 4500 control panel meets the requirements of both EN 54 and FN 12094-1 standards.

FIRE ALARM CONTROL PANELS POLON 4000





- 2 loops with 64 addresses
- · 3 supervised relay outputs
- 2 monitoring inputs
- · supervised signalling line
- 240x320pix graphic display
- EN 54-2, EN 54-4



► POLON 4200 - fire alarm panel

- 4 loops with 64 addresses
- 8 supervised relay outputs
- 2 monitoring inputs
- 2 supervised signalling lines
- built-in printer
- 240x320pix graphic display
- EN 54-2, EN 54-4

POLON 4900 - fire alarm panel



- 4 loops with 127 addresses
- optional 4 loops card
- network operation MSI-48 required (up to 31 panels)
- 16 supervised relay outputs
- 8 monitoring inputs
- 8 supervised signalling lines
- redundancy "on board"
- built-in printer
- 240x320pix graphic display
- EN 54-2, EN 54-4

POLON 4500 - fire alarm and extinguishing panel • 4 loops with 127 addresses



- up to 4 extinguishing zones
- network operation MSI-48 required (up to 31 panels)
- 16 supervised relay outputs
- 8 monitoring inputs
- 8 supervised signalling lines
- built-in printer
- 240x320pix graphic display
- EN 54-2, EN 12094-1

► TSR 4000 - remote operator panel



- up to 16 TSRs connected to one FACP
- · relay output
- signalling line
- · LCD display

Smoke detector DOR-4046



- IR smoke sensor
- · soft addressing
- programmable parameters
- low current consumption
- automatic drift compensation
- built-in short circuit isolator
- DOR-4043 for POLON 4100 and POLON 4200
- EN 54-7

Smoke detector DUR-4046



- UV smoke sensor
- soft addressing
- · programmable parameters
- low current consumption
- automatic drift compensation
- built-in short circuit isolator
- DUR-4043 for POLON 4100 and POLON 4200
- EN 54-7

► Heat detector TUN-4046



- heat sensor
- soft addressing
- programmable temp. class
- low current consumption
- · built-in short circuit isolator
- TUN-4043 for POLON 4100 and POLON 4200
- EN 54-5

FIRE CONTROL PANEL POLON 4000

Smoke and heat detector DOT-4046



- IR smoke sensor
- heat sensor
- · soft addressing
- programmable parameters
- low current consumption
- automatic drift compensation
- built-in short circuit isolator
- EN 54-5, EN 54-7

➤ Smoke and flame detector DPR-4046



- IR smoke sensor
- flame sensor
- · soft addressing
- programmable parameters
- low current consumption
- automatic drift compensation
- built-in short circuit isolator

► I/O devices EKS-4001



- one relay output (2 A, 30 V)
- 2 monitoring inputs
- 3 types of enclosures
- ID 65
- built-in short circuit isolator
- EN 54-18, EN 54-17

EKS

► I/O devices EKS-4001W

- one relay output (2 A, 230 V, 60 W)
- 2 monitoring inputs
- integrated enclosure
- IP 66
- built-in short circuit isolator
- EN 54-18, EN 54-17

► Multi-output device EWS-4001



- eight relay output (2 A, 30 V)
- integrated enclosure
- IP 65
- built-in short circuit isolator
- EN 54-18, EN 54-17



► Multi-input device EWK-4001

- eight monitoring inputs
- integrated enclosure
- IP 65
- built-in short circuit isolator
- EN 54-17



Modbus RTU converter CM-181

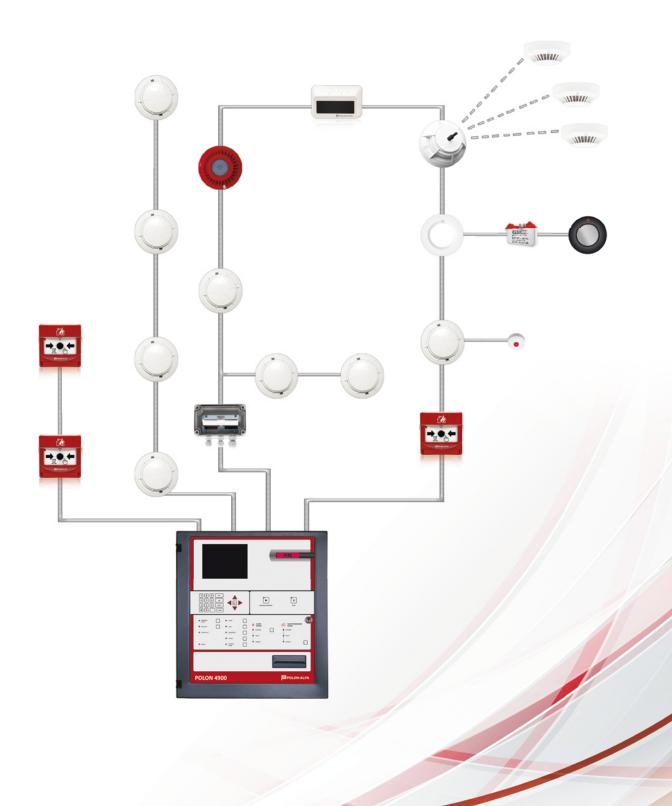
- PMC 4000 to Modbus converter
- integration and visualisation
- RS 232 and RS 485
- DIN rail installation



► BACnet MS/TP converter CM-182

- PMC 4000 to BACnet converter
- integration and visualisation
- RS 232 and RS 485
- DIN rail installation





POLON 4000 SAMPLE DETECTION LINES





Small hotels or office buildings, middle-size stores and other – all these buildings are exposed to fire. They don't need, usually, extended and expensive fire alarm systems. That's why protection of these premises with the IGNIS 2000 system is very good solution.

The system consists of three control panels, with different number of detector lines. In connection with wide range of series 40 fire detectors such system can be use not only for fire detection but, in connection with the special IGNIS 2500 control panel, can give the possibility to control the automatic extinguishing process. Together with the extinguish panels POLON-ALFA offers dedicated buttons for extinguishing procedure activation or stopping and sirens. Localisation of fire origin is possible with accuracy to the detector line number, on which fire detectors or manual call points report fire.

Apart from standard point detectors, the system can be expand with intrinsically safe detectors dedicated to the explosive zones.

The newest IGNIS 2000 control panel brings a new feature which is the possibility to change the detection line functionality from detection to signalling lines what makes the panel more flexible.

System specification

- number of detection lines/zones 4 to 6
- wide assortment of co-operating fire detectors:
- point smoke detector (IR)
- point smoke detector (UV)
- beam smoke detector
- heat detector
- flame detector (UV)
- multi-sensor smoke-heat detector
- multi-sensor heat-flame detector
- intrinsically safe detectors
- manual call point indoor and outdoor version
- supervised lines for activation of signalling devices
- programmable relay outputs
- power supply unit with automatic charging and battery internal
- supervising functions
- · real time clock
- · events memory and alarms counter
- RS 232/USB port for computer connection
- possibility for detection lines programming according to different variants
- possibility to disable zones
- possibility to test zones
- LCD display

CONVENTIONAL FIRE ALARM SYSTEM IGNIS 2000





- max 6 detection zones
- max 2 signalling lines
- · fault relay
- · alarm relay
- 6 zone relays
- EN 54-2



► IGNIS 2500

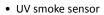
- one or two extinguishing zones (MSG-25 modules)
- MGS-25 module parameters:
 - 6 relays
 - 6 inputs
 - 4 potential outputs
 - 6 conventional detecion lines
- optional modules: MKS-60, MWS-60, MPK-60 (see page 4)
- optional MKA-25 module for communication with POLON 6000 panel
- EN 54-2, EN 54-4, EN 12094-1

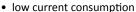
► Smoke detector DOR-40



- IR smoke sensor
- low current consumption
- automatic drift compensation
- EN 54-5

► Smoke detector DUR-40





- automatic drift compensation
- EN 54-5

► Heat detector TUP-40



- heat sensor (A1R)
- low current consumption
- EN 54-7



► Smoke and heat detector DOT-40

- IR smoke sensor
- heat sensor (A1R)
- low current consumption
- automatic drift compensation
- EN 54-5, EN 54-7

Heat and flame detector TOP-40



- heat sensor (A1R)
- flame sensor
- low current consumption



► Manual call point ROP-63(H)

- indoor and outdoor application
- flush mounting
- wall mounting with assembling frame
- EN 54-11 (type B)

CONVENTIONAL FIRE ALARM SYSTEM IGNIS 2000



Remote alarm indicator WZ-31

- additional optical alarm notification
- small dimensions
- powered from the connected detector



➤ START/STOP extinguishing buttons PU-61, PW-61

- activation or stooping the extinguishing process
- works with IGNIS 1520M and POLON 4500
- flush mounting
- wall mounting with assembling frame
- EN 12094-3

► Warning devices SE-1, SW-1



- SE-1 evacuation warning device – inform about the need to leave extinguishing area
- SW-1 warning device alerts to enter to the extinguishing area
- powered from the extinguishing panel
- built-in buzzer and flasher

• UV s

Intrinsically safe smoke detector DUR-40Ex

- UV smoke sensor
- low current consumption
- automatic drift compensation
- dedicated to the explosive zones
- II 2G Ex ib II C T6 Gb
- EN 54-7, ATEX



Intrinsically safe heat detector TUN-38Ex

- programmable temperature class
- no base required
- low current consumption
- dedicated to the explosive zones
- II 2G EEx ib IIC T5/T6
- EN 54-5, ATEX



Intrinsically safe flame detector PUO-35Ex

- UV flame sensor
- low current consumption
- dedicated to the explosive zones
- II 2G EEx ib IIC T6
- requires G-33 base
- standard version available
- EN 54-10, ATEX

UNIVERSAL PRODUCTS



Fireproof triple IR flame detector PPW-40REx


- flame detection based on three independent flame sensors
- unique self-test feature
- built-in event log
- fire and fault relays
- current loop output 4-20 mA
- RS-485 for digital communication and programming
- II 2G Ex ib II C T6 Gb
- II 1D Ex ta IIIC T85°C
- EN 54-10 (class 1) ATEX



► GSM transmitter TSG-1M

- communication through GSM network
- connection through RS-232
- dedicated for POLON 4000 and POLON 6000
- 2 additional inputs
- configuration with the computer
- · easy configuration

UNIVERSAL BEAM SMOKE DETECTOR DOP-6001R





POLON-ALFA S.A. is a Polish enterprise that has been involved in research and development and production activity in the fire detection and alarm system business for over 60 years. The company beginning dates back to the fifties of the previous century when a laboratory focused on ionisation radiation was established. This workshop created, as the first one in Poland and the third in the world, an ionisation smoke detector in 1962. Its main activity was focused on manufacturing of nuclear radiation measurement devices which are still a part of the company production. In the course of time, the firm main business interest was set on fire detection and alarm systems and therefore nowadays Polon-Alfa is the main manufacturer of those devices in Poland and one of the leading ones in Europe.

POLON-ALFA main asset is a team of qualified, well trained and experienced engineers who are able to work out and develop very comprehensive state-of-art solution. The company assortment is steadily extended and enhanced: nowadays it comprises both conventional and addressable fire detection systems as well as control panels suitable for smoke exhaust controlling installations.

Most attention is given to the product high quality – therefore the company obtained the ISO 9001 quality management system certificate in 1998. All devices manufactured by POLON-ALFA have been approved by the EU notified authorities with EC-Conformity Certificates that confirm that the goods meet the European Standards requirements (in particular the EN 54 standard). The company possesses highly advanced research and quality control equipment including a fire test chamber, which gives a testing possibility in real fire conditions. As the factory specialises in design and production of equipment used in various important fields, some devices are attested by ATEX certificates that confirm their suitability in explosive dangerous conditions. Since 2002 the company has the NATO NCAGE code and approval.

The innovative fire protection systems created and developed by the company have been proved in small premises such as households and small offices or shops as well as in much bigger ones: hotels, office and historical buildings, industrial factories, etc. The devices marked with the POLON-ALFA logotype are installed and secure premises mainly in Poland and in many other countries.

Dynamic product development assured by the young qualified engineering staff and supported by five decade experience confirm that the workers may feel proud of their products highest level expressed in the phrase: **POLON-ALFA. LATEST TECHNOLOGY. HIGHEST QUALITY.**